

Division of Children & Family Services, 3955 Euclid Ave., Cleveland, OH 44115 (216) 431-4500

TDD: Ohio Relay Service # is 1-800-750-0750 {NOTE: For questions about this report, you may call (216) 443-6218}

DCFS YEAR (QUARTER) END REPORT TABLE OF CONTENTS

PAGE 1 _REFERRALS BY CATEGORY *** Ctrl+click under lable to following Link

PAGE 2 _REFERRAL SCREENING DECISIONS

PAGE 3 POSITIVE TOX REFERRALS

PAGE 4 _ DISPOSED CHILD ABUSE & NEGLECT REFERRALS

PAGE 5 _OPEN CASES BY CATEGORY

PAGE 6 _CHILDREN RECEIVING SERVICES ON OPEN CASES

PAGE 7 _CHILDREN IN OUT-OF-HOME CARE / PLACEMENT / CUSTODY TYPES

PAGE 8 _IN COUNTY / CONTIGUOUS COUNTY / IN STATE / OUT OF STATE PLACEMENTS

PAGE 9 _CHILDREN IN OUT-OF-HOME CARE / DEMOGRAPHICS

PAGE 10 _CHILDREN WAITING FOR ADOPTION

PAGE 11 _CUSTODY EPISODES / TERMINATIONS

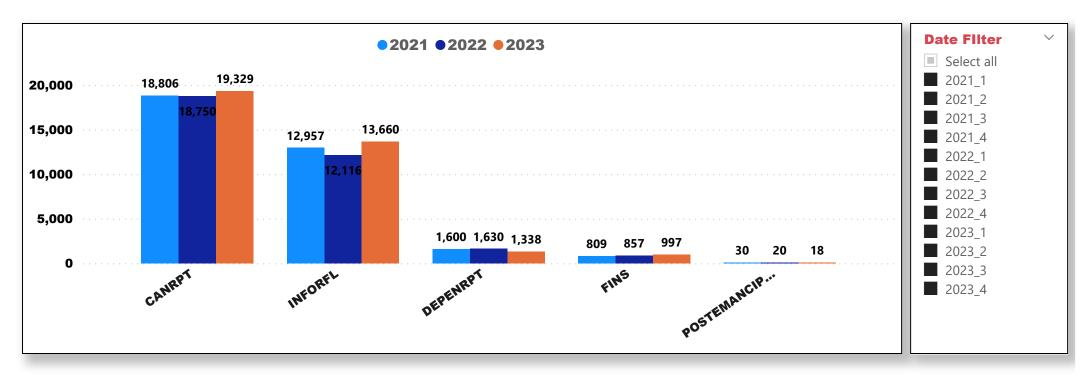
PAGE 12 _ CHILDREN EXITING CARE BY AGE OF MAJORITY

REFFERALS BY CATEGORY

Report Date: 1/16/2024

January - December

2021 / 2022 / 2023



YEAR	CANRPT	DEPENRPT	FINS	INFORFL	POSTEMANCIPATION
2021	18,806	1,600	809	12,957	30
2022	18,750	1,630	857	12,116	20
2023	19,329	1,338	997	13,660	18

Year Total 2021 = 25,222

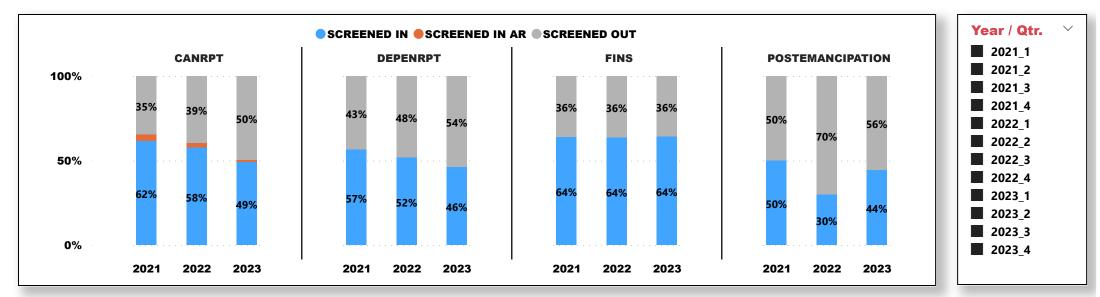
Year of Total 2022 = 25,400

Year of Total 2023 = 26,485

REFERRAL SCREENING DECISIONS

January _ December

2021 / 2022 / 2023



CHILD ABUSE & NEGLECT	2021	2022	2023
SCREENED IN	11,576	10,836	9,504
SCREENED IN AR	730	527	252
SCREENED OUT	6,500	7,387	9,573

DEPENDENCY	2021	2022	2023
SCREENED IN	908	845	620
SCREENED OUT	692	785	718

FINS	2021	2022	2023
SCREENED IN	519	547	641
SCREENED OUT	290	310	356

POST EMANC.	2021	2022	2023
SCREENED IN	15	6	8
SCREENED OUT	15	14	10

Report Date:

1/16/2024

*Count of Families With Screened In / Screened In AR Abuse & Neglect Referral

YEAR	Count	
2021	9,351	
2022	8,711	
2023	7,606	

* Count of Families With Screened In	/						
Screened In AR Dependency							
Referral							

YEAR	Count
2021	859
2022	800
2023	589

* Count of Families With Screened In / Screened In AR FINS Referral

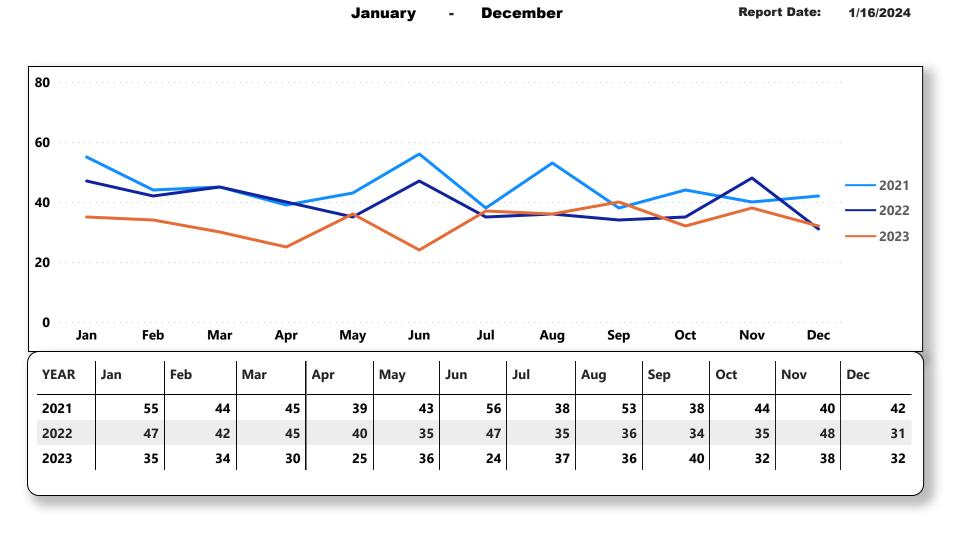
Count	
482	
508	
589	

* Count	of Families With Screened In / Screened						
In AR POST							
	EMANCIPATION Referral						

YEAR	↓ Count
2021	13
2023	8
2022	6

* Distinct family counts by referral category / *Percents may not total 100 due to rounding

SCREENED IN / SCREENED IN AR POSITIVE TOX REFERRALS BY MONTH



YEAR TOTAL 2021 = 537

YEAR TOTAL 2022 = 475

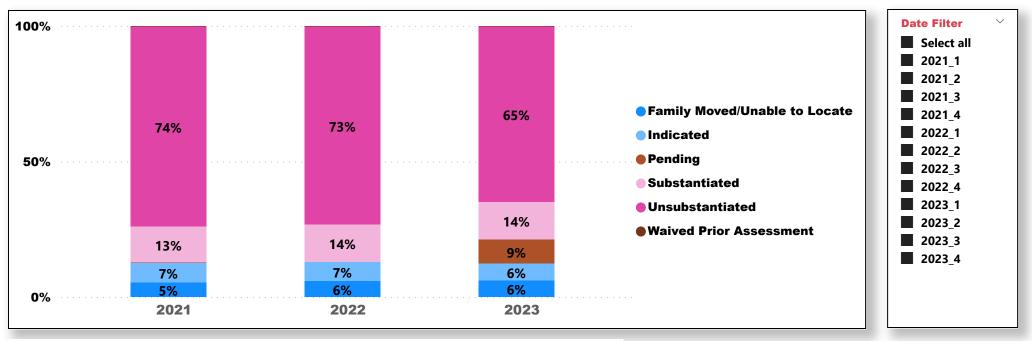
YEAR TOTAL 2023 = 399

* Previous months data is updated quarterly.

DISPOSED CHILD ABUSE & NEGLECT REFERRALS

ABUSE NEGLECT REFERRALS RECEIVED January - December

2021 / 2022 / 2023



CASE DISPOSITION	2021	2022	2023
Family Moved/Unable to Locate	626	647	580
Indicated	851	767	604
Pending	3	5	829
Substantiated	1,554	1,491	1,333
Unsubstantiated	8,570	7,961	6,166
Waived Prior Assessment	20	10	9

Distinct count of families and children

* Families With Substantiated Abuse & Neglect Referral - Year of 2023 = 1,385

* Count of Children With Substantiated Abuse & Neglect Referrals - Year of 2023 = 1,193

* Children With Substantiated Abuse & Neglect by Allegation Type - Year of 2023

* Distinct count of children by allegation type

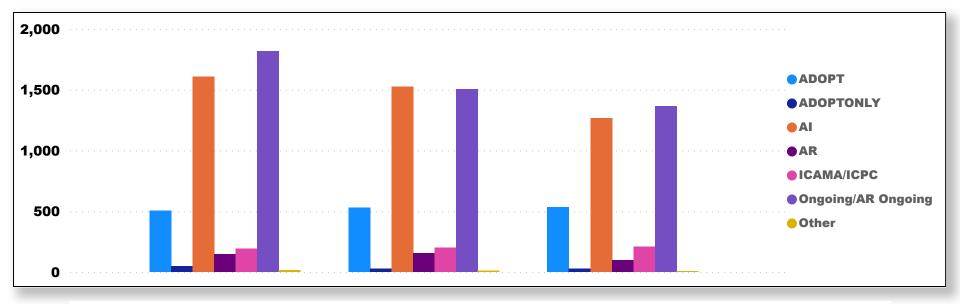
PRIMARY ALLEGATION	Count
Emotional Maltreatment/Mental	96
Injury	
Medical Neglect	76
Neglect	884
Physical Abuse	1,588
Sexual Abuse	177

Open Cases

Report Date: 1/16/2024

December 31, 2023

2021 / 2022 / 2023



Case Category	2021	2022	2023
ADOPT	503	529	534
ADOPTONLY	48	28	28
AI	1,608	1,525	1,267
AR	148	154	98
ICAMA/ICPC	193	200	209
Ongoing/AR Ongoing	1,815	1,505	1,366
Other	16	11	7

Total Open Cases 12/31/2021 = 4,331

Total Open Cases 12/312022 = 3,952

Total Open Cases 12/31/2023 = 3,509

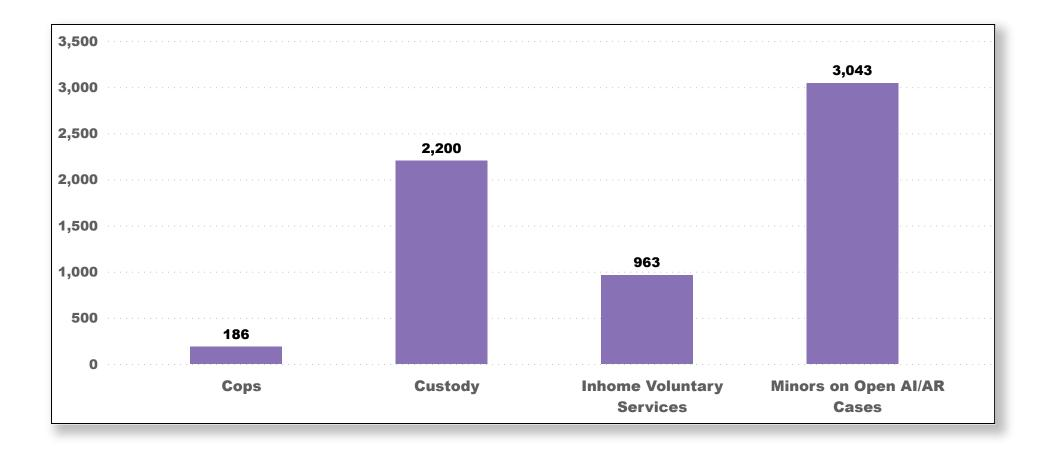
* Other includes: ICAMA (Interstate compact on adoption & medical assistance), ICPC

(Interstate compact on placement of children) and emancipated youth

CHILDREN RECEIVING SERVICES ON OPEN CASES

December 31, 2023

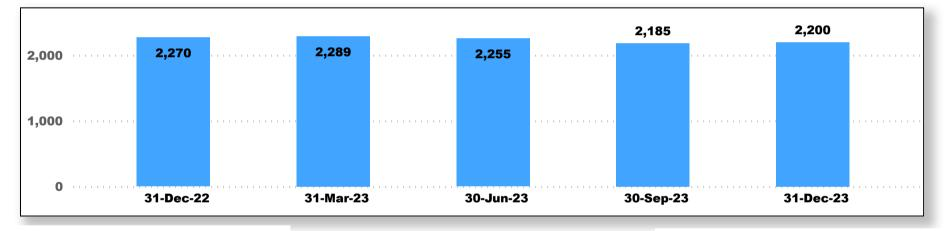
Report Date: 1/16/2024



- * COPS = children in court ordered protective supervision
- * Custody = children in out of home care and legal custody of DCFS
- * Minors on open AI/AR cases = child is not in custody or protective supervision. Child is active case participant in open AI/AR case
- * Inhome Voluntary Services = children who are active participants in open cases, are listed on case plan and who are not in court ordered protective supervision and are not in custody of DCFS.

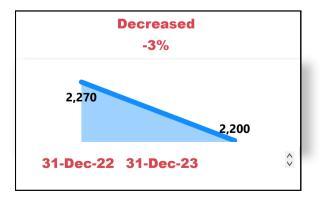
CHILDREN IN OUT-OF-HOME CARE PLACEMENT / CUSTODY TYPES

Placment Type	Adop Hor		Rela	oved tive / ve Kin	CR	C	DCFS Ho		Group	Home	Indepe Livi		Otł	ner	Τα	otal
Date	Count	% of Total	Count	% of Total	Count	% of Total	Count	% of Total	Count	% of Total	Count	% of Total	Count	% of Total	Count	% of Total
31-Dec-22	80	4%	677	30%	145	6%	1,250	55%	49	2%	20	1%	49	2%	2,270	100%
31-Mar-23	78	3%	691	30%	153	7%	1,235	54%	41	2%	29	1%	62	3%	2,289	100%
30-Jun-23	102	5%	683	30%	126	6%	1,198	53%	48	2%	29	1%	69	3%	2,255	100%
30-Sep-23	112	5%	664	30%	114	5%	1,156	53%	48	2%	27	1%	64	3%	2,185	100%
31-Dec-23	116	5%	683	31%	109	5%	1,164	53%	47	2%	23	1%	58	3%	2,200	100%



31-Dec-22

Custody Type	Count	% of Total
Emergency Custody	376	17%
Other	2	0%
Permanent Custody	895	39%
PPLA	85	4%
Temporary Custody	912	40%
Total	2,270	100%

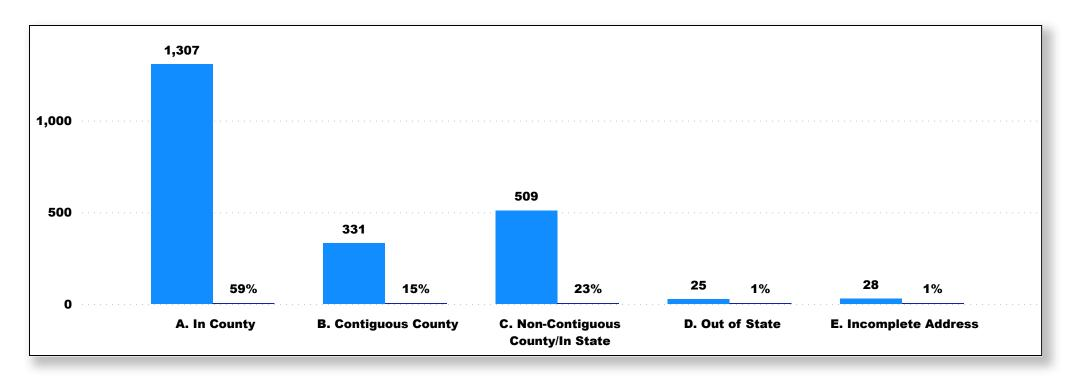


Custody Type	Count	% of Total
Emergency Custody	299	14%
Other	1	0%
Permanent Custody	911	41%
PPLA	57	3%
Temporary Custody	933	42%
Total	2,200	100%

IN COUNTY, CONTIGUOUS COUNTY, IN STATE, OUT OF STATE PLACEMENTS

Report Date: 1/16/2024

31-Dec-23



OUT OF COUNTY IN OHIO

Adoptive Home	Approved Relative / Fictive Kin	CRC	DCFS Foster Home	Group Home	Independent Living	Other		Total
57	101	63	597	14	1		7	840

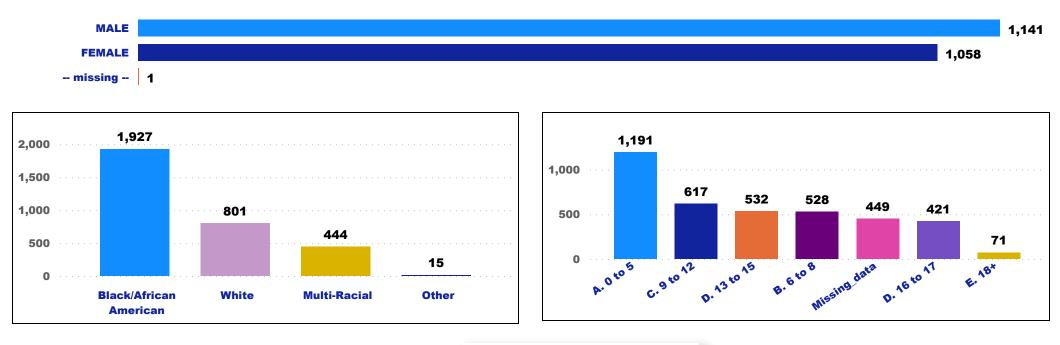
OUT OF STATE

Adoptive Home	Approved Relative / Fictive Kin	CRC	DCFS Foster Home	Total
2	6	8	9	25

DEMOGRAPHICS: CHILDREN IN OUT-OF-HOME CARE

31-Dec-23

Report Date: 1/16/2024



Race ▲	Count	% of Total
Black/African American	1,329	60 %
Multi-Racial	307	14%
Other	9	0%
White	555	25%
Total	2,200	100%

Race ▲	Count	% of Total
Black/African American	1,337	59%
Multi-Racial	344	15%
Other	11	0%
White	578	25%
Total	2,270	100%

31-	Dec-23	
-----	--------	--

Gender	Count	% of Total
missing	1	0%
FEMALE	1,058	48 %
MALE	1,141	52 %
Total	2,200	100%

31-	Dec-22
-----	--------

Gender	Count	% of Total
missing	1	0%
FEMALE	1,112	49%
MALE	1,158	51%
Total	2,270	100%

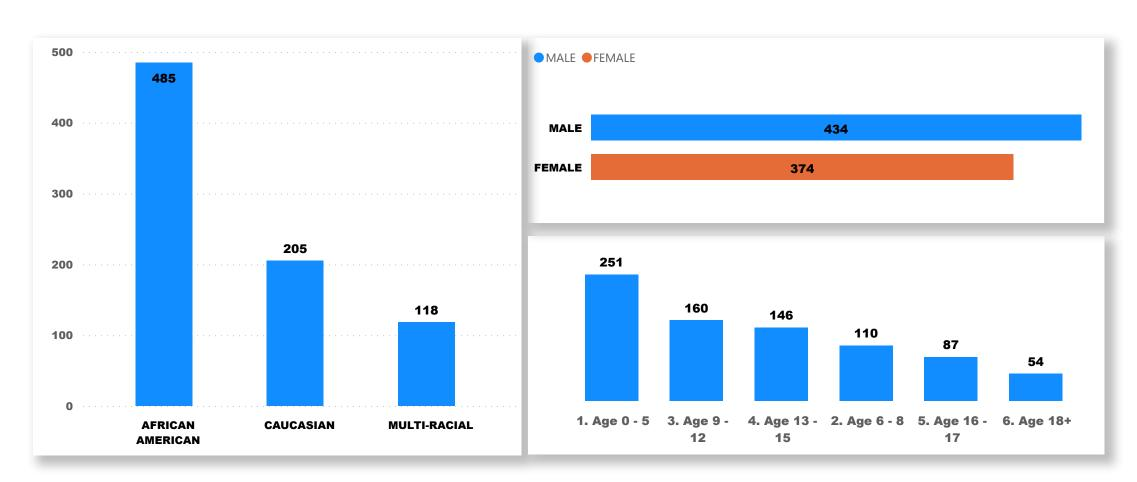
Age Category	Count	% of Total
Missing_data	170	8%
E. 18+	29	1%
D. 16 to 17	230	10%
D. 13 to 15	312	14%
C. 9 to 12	402	18 %
B. 6 to 8	305	14%
A. 0 to 5	752	34%
Total	2,200	100%

Age Category	Count	% of Total
A. 0 to 5	773	34%
B. 6 to 8	306	13%
C. 9 to 12	401	18 %
D. 13 to 15	323	14%
D. 16 to 17	238	10%
E. 18+	35	2%
Missing_data	194	9 %
Total	2,270	100%

CHILDREN WAITING FOR ADOPTION

December 31, 2023

Report Date: 1/16/2024

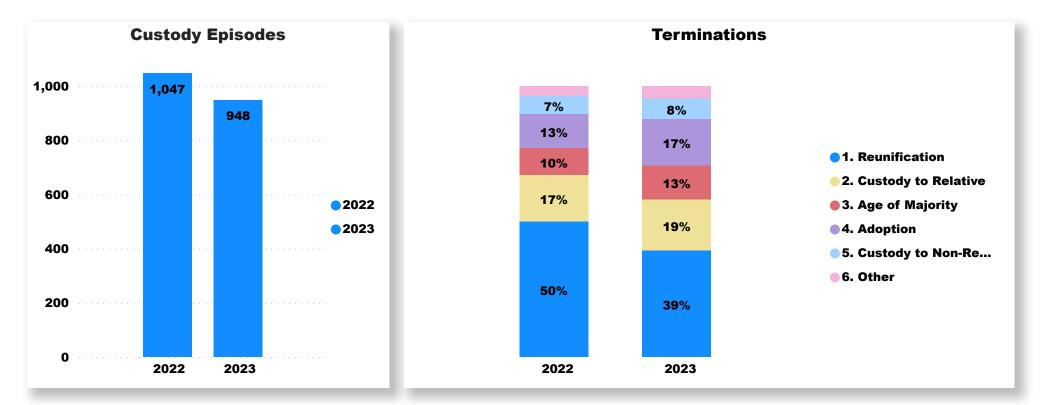


* Count of children in permanent custody status who are not placed in an adoptive home

Page 10

CUSTODY EPISODES / TERMINATIONS

January	-	December	Report Date:	1/16/2024
2022	1	2023		



Terminations	1. Reunifie		2. Cust Rela		3. Ag Majo		4. Ado	ption		ly to Non- I Parent	6. (Other	Тс	otal
Year	Count	% of Total	Count	% of Total	Count	% of Total	Count	% of Total	Count	% of Total	Count	% of Total	Count	% of Total
2022	679	50%	234	17%	135	10%	170	13%	90	7%	50	4%	1,352	100%
2023	404	39 %	194	19%	129	13%	176	17%	78	8%	46	4%	1,025	100%

TOTAL # OF CHILDREN EXITING CUSTODY BY AGE OF MAJORITY BY FINAL CUSTODY TYPE / AGE AT EPISODE BEGINNING / LENGTH OF STAY

January -

December

Report Date: 1/16/2024

MON_NAME	Permanent Commitment	PPLA	Other	Totalotal # Children Exiting by Emancipation For Month
January	1	2	4	7
February	4	3	2	9
March		2	2	4
April	1	4	4	9
Мау	1	2	3	6
June	3	3	12	18
July	3	4	10	17
August	9	4	8	21
September	1	5	4	10
October	4	8	3	15
November	4	2	3	9
December	3	3		6
YTD Total	34	42	55	131

* Number of children exiting by age of majority in 2023 = 284

Age of Children Who Exited by Emancipation At the Time Custody Episode Began

Age Group	Count	% of Total
Age 12 or Under	20	15%
Age 13 to 14	37	28%
Age 15 to 16	52	40%
Age 17 or >	22	17%
YTD Total	131	100%

Number of Custody Months For Children Exiting By Age of Majority

Month Group	Count	% of Total ▼
37 or >	78	60 %
25-36	24	18%
13-24	17	13%
0-12	12	9 %
YTD Total	131	100%